











EMBRACE THE CROSS ANTICIPATE THE CROWN SYNOD CONVENTION 2023

Financial Results

August 1, 2023



Legal Entity Overview



Wholly-Owned Subsidiaries





Stand-Alone Financial Statement Audit



Stand-Alone Financial Statement Audit







Stand-Alone Financial Statement Audit



Stand-Alone Financial Statement Audit



Stand-Alone Financial Statement Audit



WELS Stand-Alone Financial Overview -

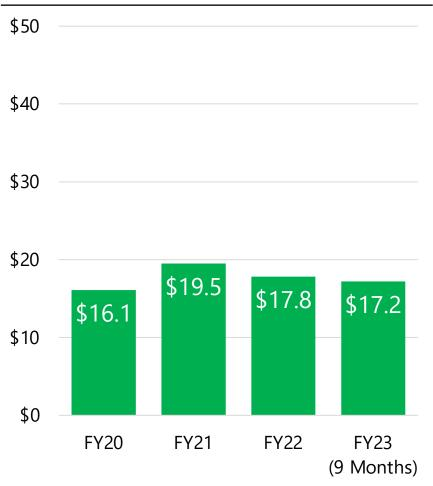
(amounts presented without restrictions and in millions, unless otherwise noted)

	•	1		,	,	
			FY21		FY22	FY23 (9 Months)
÷	Congregation Mission Offerings		\$22.6		\$23.1	\$17.7
Support	Unrestricted Special Fund Support		\$16.2		\$17.0	\$12.5
	Other Unrestricted Support		\$9.5		\$10.2	\$6.3
_	Home Missions	\$9.1		\$9.8		\$7.4
& Special penses	World Missions	\$9.4		\$10.8		\$9.6
	Ministerial Education	\$9.1		\$9.7		\$7.3
Operating Fund Ex	Cong. & District Ministry	\$6.7		\$8.5		\$6.2
	Ministry Support	\$5.2		\$5.5		\$4.3
	Surplus / (Deficit)		\$8.8		\$6.0	\$1.7

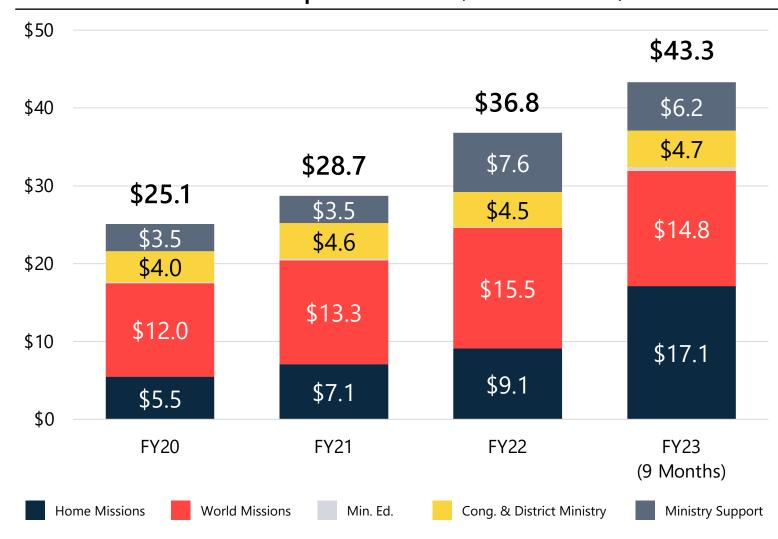
Special Funds & Reserves

(amounts in millions, unless otherwise noted)

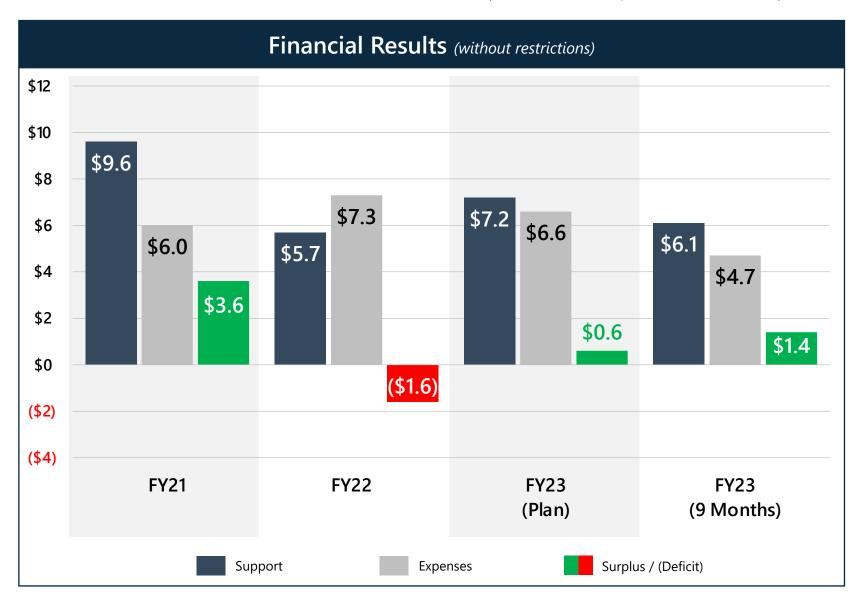
Financial Stabilization Fund

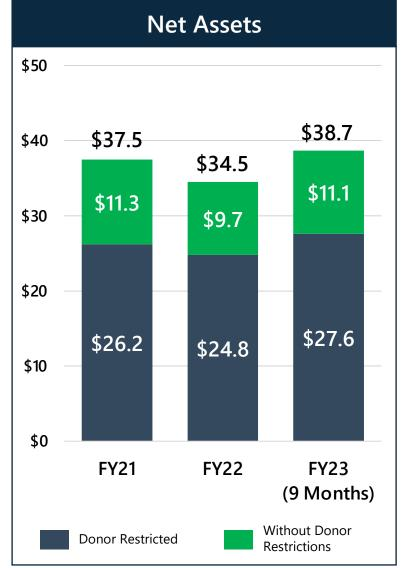


Available Special Funds (without restrictions)

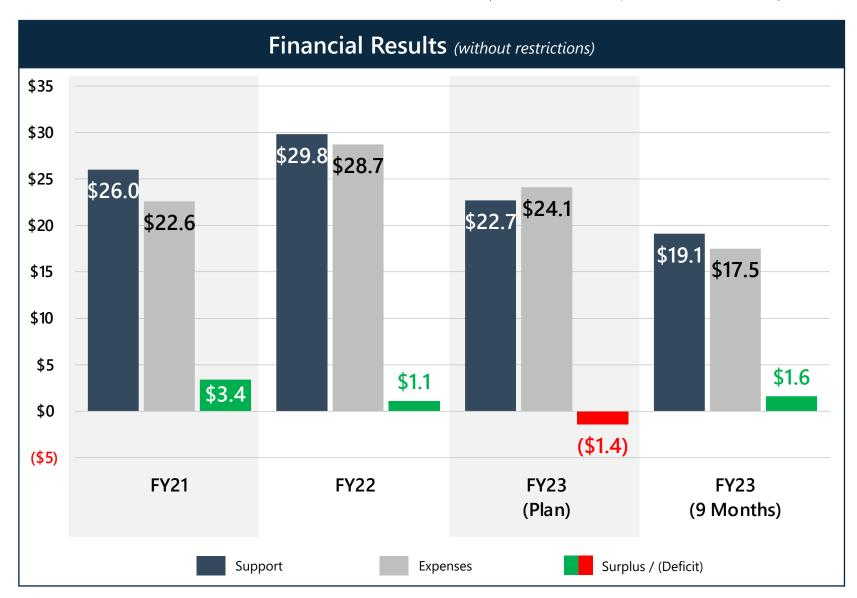


Wisconsin Lutheran Seminary



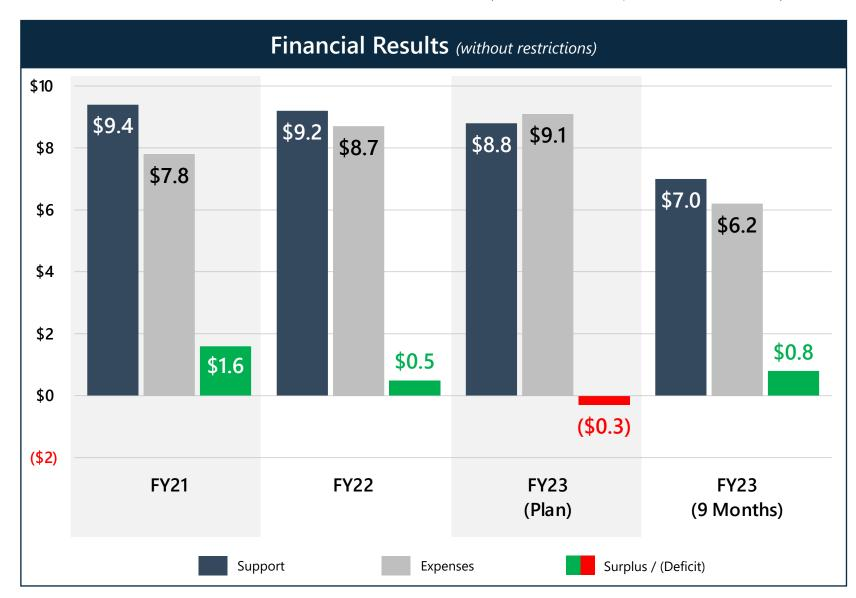


Martin Luther College



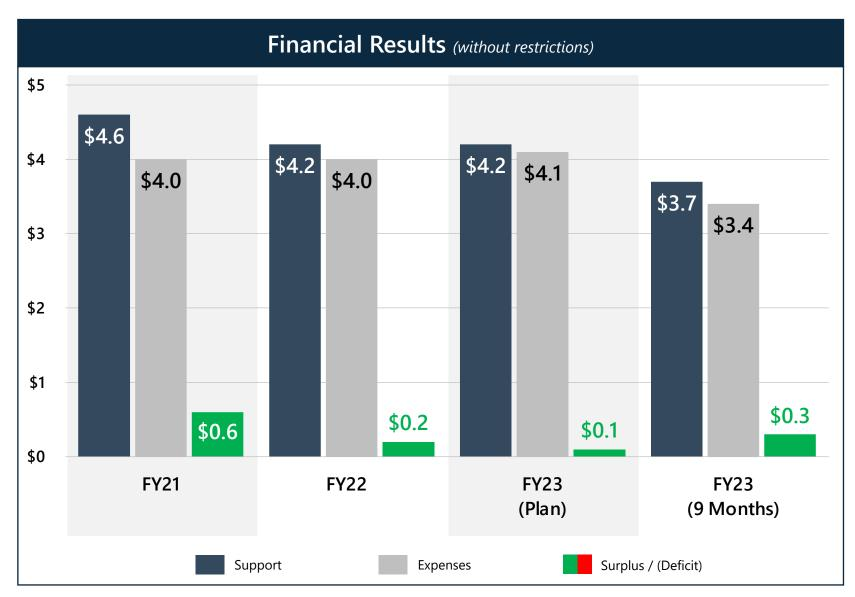


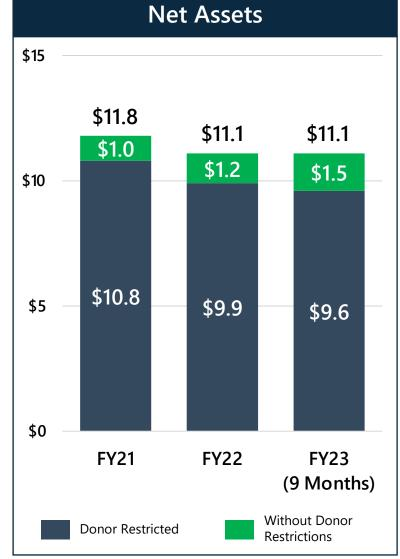
Luther Preparatory School





Michigan Lutheran Seminary





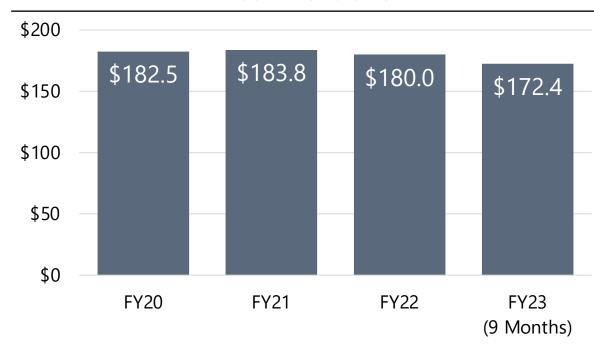
WELS Church Extension Fund

(amounts in millions, unless otherwise noted)





Loan Portfolio



Major Financial Statement Line Item	FY23 (9 Months)	FY22	FY21
Revenues & Gains (without restrictions)	\$8.0	\$10.2	\$9.6
Expenses (without restrictions)	(\$3.4)	(\$6.3)	(\$6.4)
Change in Net Assets (without restrictions)	\$4.6	\$3.9	\$3.2

WELS Foundation

(amounts in millions, unless otherwise noted)

Deferred Giving Instruments



Distributions to Ministry



Major Financial Statement Line Item	FY23 (9 Months)	FY22	FY21
Support (without restrictions)	\$5.5	\$9.8	\$9.6
Expenses (without restrictions)	(\$10.0)	(\$6.9)	(\$6.9)
Change in Net Assets (without restrictions)	(\$4.5)	\$2.9	\$2.7

WELS Investment Funds

(amounts in millions, unless otherwise noted)

Net Assets Under Management

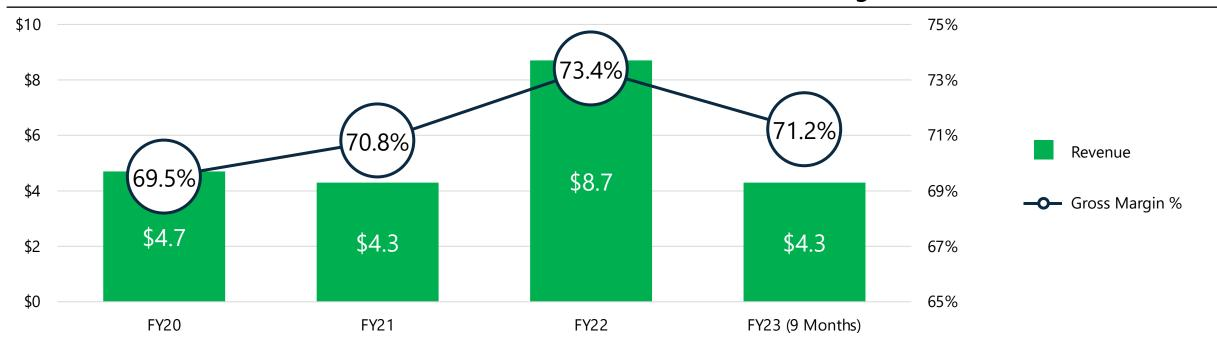


Major Financial Statement Line Item	FY23 (9 Months)	FY22	FY21
Net Investment Income	\$4.4	\$5.1	\$3.7
Net Realized and Unrealized Gains / (Losses)	\$14.9	(\$56.3)	\$65.0
Net Contributions / (Redemptions)	(\$3.2)	\$12.5	\$1.0
Change in Net Assets	\$16.1	(\$38.7)	\$69.7

Northwestern Publishing House

(amounts in millions, unless otherwise noted)

Revenue (without restrictions) and Gross Margin %



Major Financial Statement Line Item	FY23 (9 Months)	FY22	FY21
Revenue (without restrictions)	\$4.3	\$8.7	\$4.3
Expenses (without restrictions)	(\$3.8)	(\$6.1)	(\$4.1)
Other Income / (Loss) (without restrictions)	\$0.6	(\$0.1)	\$2.1
Change in Net Assets (without restrictions)	\$1.1	\$2.5	\$2.3

